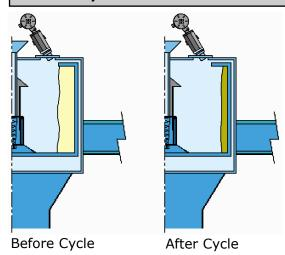


PROCESS TECHNOLOGY

CENTRIFUGE CAMERA CONTROL

BASKET / PEELER STYLE

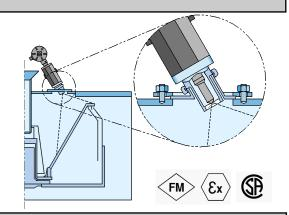


The Canty Camera / Light combination Tri-clamp® mounted on to the existing light or sight port of the centrifuge to allow continuous internal viewing from the control room. In the control room, the Vector[™] image processing computer will analyze this view and provide a 4-20mA output of fill level, filtering level, and a separate cake (solids) detection The level control allows for consistent batching to the centrifuge. The cake detection 4-20mA output signal provides for immediate detection of solids, which prevent the cake from cracking. This means higher product yield due to fewer washes, and ultimately better product quality.

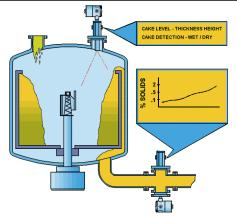
CONTINUOUS / PUSHER STYLE

The Canty Camera / Light combination is used to view and control the color line on this type of centrifuge. This avoids operator error, optimizes recovery, and minimizes washing liquid by providing a 4-20mA output signal to continually control the color line.

In addition, a second reading off the Canty Vector $^{\text{\tiny TM}}$ System can be used to control the surface color of the product.



DECANTER / INVERTED BASKET STYLE



The Canty Camera / Light combination views the liquid centrate discharge from the centrifuge to determine color, % solids and broken particulate, and provides the 4-20mA output required for continuous control.

In addition, cake dryness can be determined if looking at the loss of liquid flow.

Cleaning is provided by a separate spray-tube.

CANTY

JM Canty Inc | JM Canty Intl Ltd | Buffalo, NY USA | Dublin, Ireland | Ph: (716) 625 4227 Ph: + 353 (01) 882 9621 Fax: (716) 625 4228 Fax: +353 (01) 882 9622

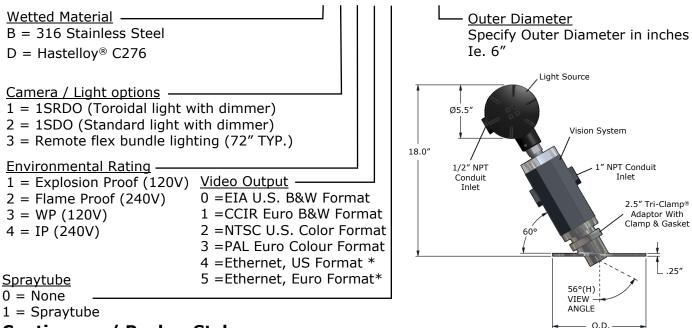
www.jmcanty.con

Ordering Information

HOW TO ORDER: Select the appropriate symbols and build a part number as shown:

Basket / Peeler Style

CBB1100-60D



Continuous / Pusher Style

Same part number structure as above. Consult factory if alternate mounting angle is required.

