

# PROCESS TECHNOLOGY

# F700 SERIES FLANGED SIGHT FLOWS



## THE CANTY ADVANTAGE

J.M. Canty F700 series flanged sight flows have been engineered to meet all your process and piping needs. Our sight flows have been designed to meet strict ASME code requirements. Canty hydrotests all units to 150% of the maximum rated pressure and can provide certification of material and testing if required, typical of ASME code requirements for process vessels.

#### **UNMATCHED SAFETY, RELIABILITY**

All Canty sight flows feature the Fuseview™ window. Our unique fused glass windows far exceed • all conventional tempered glass windows in safety • and performance. By fusing glass to metal, a high pressure, high safety, hermetic seal is formed. This fused glass technology ensures safety with every F700 series sight flow. What's more, our windows can easily be removed for cleaning. Canty windows do not have to be discarded, as do traditional tempered glass windows. Canty fused glass windows can be re-used again and again.

#### **FEATURES**

- All sight flows feature Canty Fuseviews™
- Castings, designed to ASME code
- Connections per ANSI 16.5 and BS EN 1092-1
- Stainless steel, carbon steel, and Hastelloy® bodies and Fuseviews™
- Teflon® lined sight flows are available
- 150 LB through 2500 LB, PN10 through PN100
- Special pressures though 10,000 PSI

## **UNIQUE OPTIONS**

- Dual fused glass option for high temperature applications
- Lighting 90 degree lighting to illuminate your Process without eliminating a sight glass
- Optional camera or interface sensor to remotely view and control your process

#### **FEATURES OF THE FUSEVIEW™**

- Models feature FM approved windows!
- Extremely high strength due to radial compression on the hermetically sealed glass
- Eliminates chance of catastrophic failure due to bolt-up
- Very high impact strength due to prestressing
- Manufactured in nickel plated carbon steel, Stainless steel, or high corrosion resistant Hastelloy®
- Certification on material and pressure rating is available, typical of ASME code requirements

## **CANTY FUSEVIEWS™ vs. OTHERS**

- No bolt loading on the glass. All loading is carried by the fusing ring
- The Fuseview<sup>™</sup> sight glass allows the use of standard process gasketing. No special gaskets are required
- No loss of glass temper over time!
- Canty Fuseviews<sup>™</sup> may be removed for cleaning and inspection. This is not allowed with ordinary glass, due to residual stresses incurred at bolt-up

#### **INDICATORS**

Canty F700 series flanged sight flows are available with various indicator options, including:

- No indicator
- Flapper
- Rotor
- Drip Tube



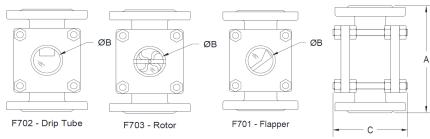
JM Canty Inc Buffalo, NY USA
JM Canty Intl Ltd Dublin, Ireland

#### F700 SIGHT FLOW INDICATOR SPECIFICATIONS

## 150# / PN10 / PN16

SIZE	A	Øв	С	
1/2" / 15 mm	7.5" [190.5mm]	1.13" [28.7mm]	4.25" [108mm]	
3/4" / 20 mm	7.88" [200.2mm]	1.13" [28.7mm]	4.25" [108mm]	
1" / 25 mm	5.63" [143mm]	1.13" [28.7mm]	4.38" [111.3mm]	
1.5" / 40 mm	6.5" [165.1mm]	1.5" [38.1mm]	6.25" [158.8mm]	
2" / 50 mm	7.88" [200.1mm]	2.13" [54.1mm]	7.0" [177.8mm]	
2.5" / 65 mm	9.38" [238.3mm]	3.0" [76.2mm]	7.9" [200.7mm]	
3" / 80 mm	9.38" [238.3mm]	3.0" [76.2mm]	7.9" [200.7mm]	
4" / 100 mm	11.0" [279.4mm]	4.0" [101.6mm]	9.5" [241.3mm]	
6" / 150 mm	14.25" [362mm]	6.0" [ 152.4mm]	13.0" [330.2mm]	
8" / 200 mm	16.13" [409.7mm]	7.5" [190.5mm]	15.68" [398.3mm]	
***For larger sizes, consult factory***				

## F700 - 150# / 300# / PN10 / PN16 / PN25

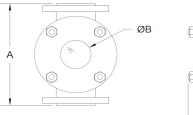


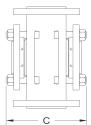
#### 300# / PN25

SIZE	Α	Øв	С
1/2" / 15 mm	7.88" [200.2mm]	1.13" [28.7mm]	4.25" [108mm]
3/4" / 20 mm	8.25" [209.6mm]	1.13" [28.7mm]	4.25" [108mm]
1" / 25 mm	6.88" [174.8mm]	1.13" [28.7mm]	4.38" [111.3mm]
1.5" / 40 mm	7.5" [190.5mm]	1.5" [38.1mm]	6.25" [158.8mm]
2" / 50 mm	8.63" [219.2mm]	2.13" [54.1mm]	7.0" [177.8mm]
2.5" / 65 mm	11.38" [289.1mm]	3.0" [76.2mm]	8.44" [214.4mm]
3" / 80 mm	11.38" [289.1mm]	3.0" [76.2mm]	8.44" [214.4mm]
4" / 100 mm	13.25" [336.6mm]	4.0" [101.6mm]	10.5" [266.7mm]
6" / 150 mm	21.25" [539.8mm]	6.0" [ 152.4mm]	15.0" [381mm]
8" / 200 mm	22.88" [581.2mm]	7.5" [190.5mm]	17.0" [431.8mm]

#### F700TFE - TEFLON LINED - 150#

SIZE	Α	Øв	С
1"	7.0" [177.8mm]	1.13" [28.7mm]	5.0" [127mm]
1.5"	8.0" [203.2mm]	1.5" [38.1mm]	5.88" [149.4mm]
2"	9.0" [228.6mm]	2.0" [50.8mm]	7.5" [190.5mm]
3"	11.0" [279.4mm]	3.0" [76.2mm]	8.88" [225.6mm]
4"	13.0" [330.2mm]	4.0" [101.6mm]	9.88" [251mm]
6"	17.0" [431.8mm]	6.0" [152.4mm]	12.25" [311.2mm]
8"	20.0" [508mm]	8.0" [203.2mm]	15.5" [393.7mm]





F700TFE - Teflon® Lined

# **Ordering Information** - create a finished sight flow p/n by selecting the required option characters shown below:

